

Single output

# **Series AM4N-Z**

### 4 Watt | DC-DC Converter



#### **FEATURES**:

- RoHS compliant
- ±20% Input voltage range
- Low ripple and noise
- High efficiency up to 81%
- Operating temperature -40°C to + 85°C
- 5KVAC highest reinforced input/ output isolation
- Pin compatible with multiple manufacturers Continuous short circuit protection



Model	Input Voltage (V)	Output Voltage (V)	Output Current max (mA)	Isolation (VAC)	Max Capacitive Load (uF)	Efficiency (%)
AM4N-0503SH50Z	4-6	3.3	700	5000	470	74
AM4N-0505SH50Z	4-6	5	700	5000	470	78
AM4N-0512SH50Z	4-6	12	291	5000	220	80
AM4N-0515SH50Z	4-6	15	233	5000	220	79
AM4N-1203SH50Z	9.6-14.4	3.3	700	5000	470	76
AM4N-1205SH50Z	9.6-14.4	5	700	5000	470	80
AM4N-1212SH50Z	9.6-14.4	12	291	5000	220	81
AM4N-1215SH50Z	9.6-14.4	15	233	5000	220	81

NOTE: All specifications in this datasheet are measured at an ambient temperature of 25°C, humidity<75%, nominal input voltage and at rated output load unless otherwise specified.

**Input Specifications** 

Parameters	Nominal	Typical	Maximum	Units
Voltage range	5 12	4-6 9.6-14.4		VDC
Filter		Capacitors		
Start up time		75		ms
Absolute Maximum Rating	5 Vin 12 Vin	0-7 0-15		VDC
No Load Input Current		80	115	mA
Input reflected current(pk-pk)		35		mA

**Isolation Specifications** 

Parameters	Conditions	Typical	Maximum	Units
Tested I/O voltage	3 sec	5000		VAC
Resistance		1000		MOhm
Capacitance		50		pF

**Output Specifications** 

Parameters	Conditions	Typical	Maximum	Units
Voltage accuracy		±2		%
Short Circuit protection		Continuous		
Short circuit restart	Au	itorecovery		
Short Circuit consumption				W
Line voltage regulation		±0.2		% of Vin
Load voltage regulation	From 10% to 100% Load	±0.5		%
Temperature coefficient		±0.02		%/°C
Ripple & Noise	20MHz Bandwidth	85		mV p-p
Minimum Load Current		10		% of Max

**General Specifications** 

F 051e R12.B

Parameters	Conditions	Typical	Maximum	Units
Switching frequency	100% load	570		KHz
Operating temperature	-40 to +85 (full load without derating)			°C
Storage temperature	-55 to +125			°C



4 Watt | DC-DC Converter

**General Specifications (continued)** 

Parameters	Conditions	Typical	Maximum	Units
Maximum case temperature		100		°C
Derating		None		%/°C
Cooling		Natural Co	onvection	
Humidity		95		% RH
Case material	Non Conductive Black Plastic (UL94V-0 rated)			
Weight		12.5		g
Dimensions (L x W x H)		1.25 x 0.80 x 0.40 inches	31.75 x 20.32 x 10.16 mm	
MTBF		> 1 000 000 hrs (MIL-HDB)	K -217F, Ground Benign, t=+	-25 <sub>°</sub> C)
Maximum soldering temperature	1.5mm from case for 10sec		260	°C

**Safety Specifications** 

Parameters	
Agency Approvals	CE
	EN 55022 Class A
	EN 55024
Standards	IEC 61000-4-2
	IEC 61000-4-3
	IEC 61000-4-4
	IEC 61000-4-5
	IEC 61000-4-6
	IEC 61000-4-8
	NOTE: also designed to meet IEC 60601-1

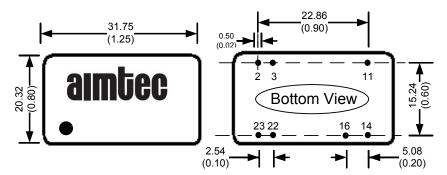
## **Pin Out Specifications**

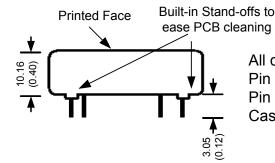
Pin	Single	
2	-V Input	
3	-V Input	
11	N.C.	
14	+V Output	
16	-V Output	
22	V+ Input	
23	V+ Input	

N.C.: No connection



### **Dimensions**





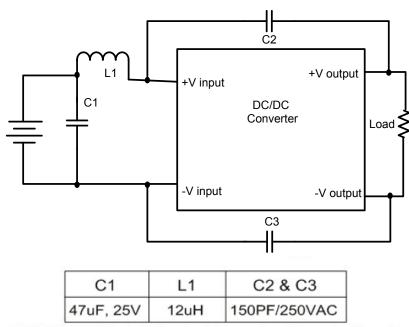
All dimensions are typical: millimeters (inches)

Pin Diameter:  $0.50 \pm 0.05 (0.02 \pm 0.002)$ 

Pin Pitch Tolerance: ± 0.35 (±0.014)

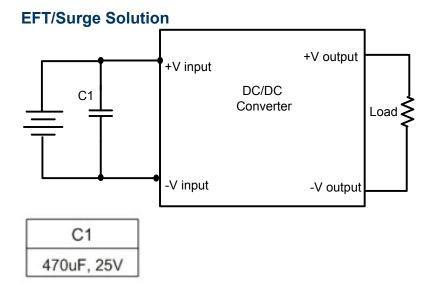
Case Tolerence: ± 0.5 (±0.02)

### **EMI Solution**



C2 & C3 : Y5P Safety Standard Recognized Ceramic Capacitors foot distance 10mm





**NOTE: 1.** Datasheets are updated as needed and as such, specifications are subject to change without notice. Once printed or downloaded, datasheets are no longer controlled by Aimtec; refer to www.aimtec.com for the most current product specifications. **2.** Product labels shown, including safety agency certifications on labels, may vary based on the date manufactured. **3.** Mechanical drawings and specifications are for reference only. **4.** All specifications are measured at an ambient temperature of 25°C, humidity<75%, nominal input voltage and at rated output load unless otherwise specified. **5.** Aimtec may not have conducted destructive testing or chemical analysis on all internal components and chemicals at the time of publishing this document. CAS numbers and other limited information are considered proprietary and may not be available for release. **6.** This product is not designed for use in critical life support systems, equipment used in hazardous environments, nuclear control systems or other such applications which necessitate specific safety and regulatory standards other the ones listed in this datasheet. **7.** Warranty is in accordance with Aimteo's standard Terms of Sale available at www.aimtec.com.

F 051e R12.B 4 of 4 North America only